# Sooner Rater (Universal Windows Platform application)

Operation manual Ver. 1.1 (2020/ 3/10)

At the beginning: This application's characteristics are: number change by "direct touch to number" and automatic calculation of result. No explanation is necessary for basic calculations, I think. This manual includes only the minimum functional description. Word "Touch" in this manual is assuming touchscreen. If you use different point device like mouse, please replace it with the corresponding operation.

**Attention:** Please check by yourself carefully any value, if you use it to practical purpose.

I make no warranty and can't respond to claims of any kind of damage.

I have developed and checked this application with Surface Pro, its keyboard, and attached mouse. I follow rule of Universal Windows Platform, and I have corresponded and checked different screen resolution, so I believes it works on any models without a problem, but I can't guarantee. If you encounter this application's trouble, I wish you to inform me it with as much as possible detailed information like equipment specs, etc.

### **Contents**

- P.3 Attached calculations in this Application
- P.4 Number input
- P.6 Keyboard
  P.7 Other operations
  P.8 Settings
- P.9 Calculation hint
- P.10 Modification history

### **Attached calculations in this Application**

1.000.00

1,200.00

200.00

16.67

20.00

Cost Price

Selling Price

Gross Profit

Margin (/Sell. %)

MarkUp (/Cost. %)

А

А

А

а

a

This application is specialized to percent calculation. It has 5 sheets.

Cost Price

Selling Price

Discount

Discount Rate (/Sell. %)

Discount Rate (/Cost. %)

А

By scrolling right or left (Touch dark color behind and move right or left), you can switch to another sheet.

1.000.00

800.00

-200.00

-25.00

-20.00

Tax Excluded

Tax Included

Tax Rate (/Tax In. %)

Tax Rate (/Tax Ex. %)

Tax

1. Percent calculation 4 sheets
For multiple use purpose, each sheet wears different color. These do the same calculation.

Z. Total baloulation (Z itomo)				
00	Price1	9.00		
	Amount1	0.00		
00	a	18.		
00	Price2	4.00		
	Amount2			
67	<u> </u>	12.		
	Total			

210.00

2. Total calculation (2 items)

Base				
a	1,000.00			
Destination				
<u>a</u>	800.00			
Decrement				
a	-200.00			
Decrease Rate (/Dest. %)				
a	-25.00			
Decrease Rate (/Base %)				
a	-20.00			

By scrolling up or down (Touch dark color behind and move up or down), you can switch to another guidance (5 kinds) on the sheet. (Percent sheet only) Thin color squares are either number input field or calculation result field. You can switch these by touch. (P.7)

Cost Price

Selling Price

Gross Profit

Margin (/Sell. %)

MarkUp (/Cost. %)

909.09

1.000.00

90.91

9.09

10.00

1,000.

1,200.

200.

16.

20.00

Depending on window size, following items are switched. Display length 10-digits or 14-digits, 1 sheet or 2 sheets pair, and vertical or horizontal.

### **Number Input**

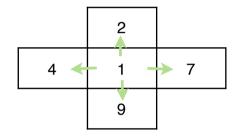
There are 4 ways to input number. (①Touch to number itself ②Copy/Paste ③Software keyboard ④Hardware keyboard)


#### 1 Touch to number itself

In number input field, if it is initial state, input guide is dimmed. (Right figure)

**Touch directly** the digit in the guide, the most significant digit of number you want to input. The digit changes to below table number depending on following action. (Release without move/Up/Down/Right/Left)

Operate slowly. Stop a moment after touching and then move.



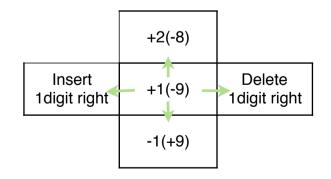


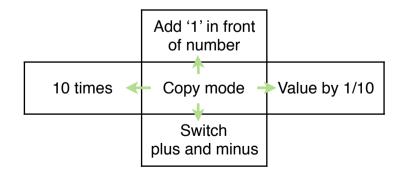
Adjust to aimed number by similar repeated touch actions to each digit.

After this, motion differs depending on whether on blank or on number, and following action. (Release without move/Up/Down/Right/Left)

On number, below left table operations work. Only when moving up or down, continuous operation works for adjusting the value.

On blank, below right table operations work.





### 2 Copy/Paste

- (1) Touch and release on blank in front of the number you want to copy. Its color turns to thin.
- (2) Touch and release in destination number input field. The value (1) is pasted. The value is rounded following the settings (P.8). Or touch again on the same (1). The value is stored in clipboard.
- (3) By a touch on blank in front of input guide, the value in clipboard is pasted. In copy/paste operation, memory button (Right figure, bottom of sheet) is possible to use instead of number.



When memory holds a value, the symbol is filled.

(4) **Copy/Paste of whole sheet:** Touch and release on dark color behind. Select from appearing popup menu. (Selector is shown in the case only it works.)

By copy choice, whole sheet text is stored in clipboard. By paste choice on another sheet, the clipboard content is recalled on it. And you can paste it into different application like Excel, NotePad.

### 3 Software keyboard

Keyboard (P.6) appears by touch to the left side button (Either of right figure) in the number field.



### 4 Hardware keyboard

You can use hardware keyboard for number input. If software keyboard is on screen, the key input is entered on it. Otherwise, the key input is entered in number input field with keyboard button (Right figure). When 2 sheets are on screen, left sheet is entered. Until [Enter] key press, the number is not fixed.



#### \* Clear of number

By touch to the eraser button (Right figure, bottom right of sheet), whole sheet on screen is cleared.

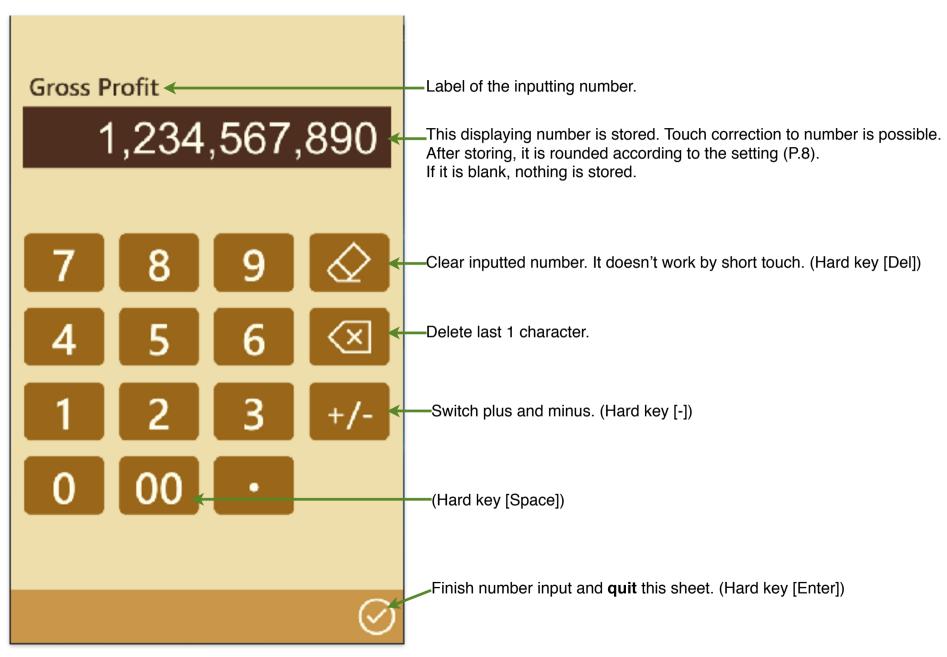
As a prevention of calculation loss by miss touch, it doesn't work by short touch.

Memories are held in this sheet clear action.

When you want to clear only one number or a memory, select it by the Copy/Paste(1) operation, and touch eraser button.



## **Keyboard**



### **Other operations**

#### \* Calculation result field

In calculation result field, before calculation, blank is displayed. (Right figure)

At the time inputted number amount reaches to the possible level, the calculation is automatically done and the result is displayed when it is in the range.

The result is rounded according to the setting (P.8) and displayed in thick.

Touch to calculation result field, regardless of which blank or result, changes it to number input field.

(However, there are cases logically impossible. Neither software keyboard nor lock button works in the situation.)




#### \* Lock of number

Lock button is shown left side of both number inputted and calculated (Right figure). The number is locked by touch to the button.

The value is held while locking. However, it can't be held in reset or reload operation (P.8).

Re-touch to lock button releases this lock state. As a prevention of value change by miss touch, it doesn't work by short touch.

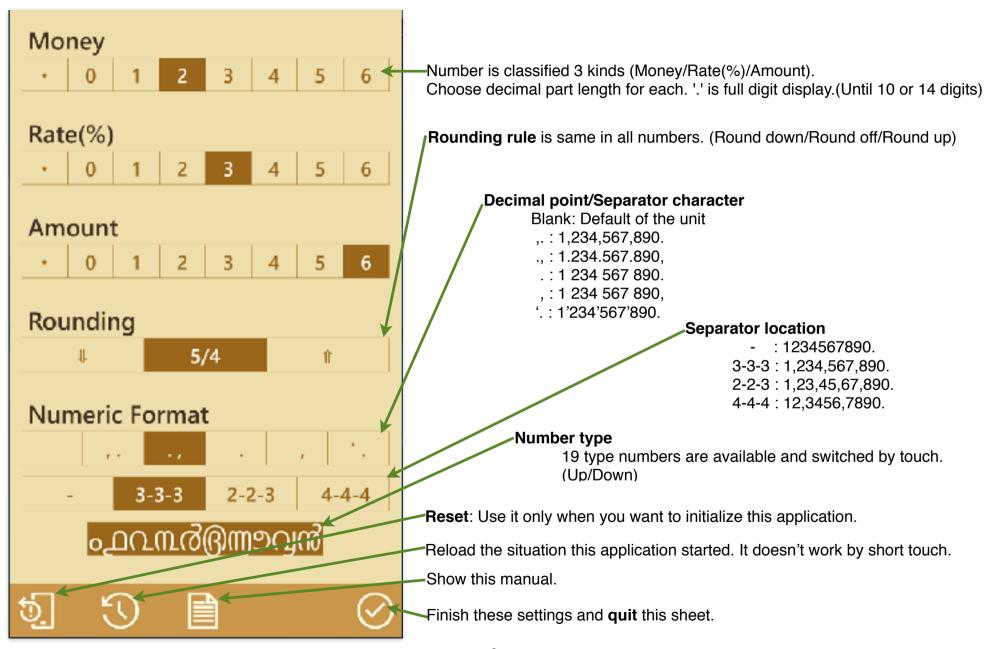


#### \* Setting change

Settings sheet (P.8) appears by touch to the gear button (Right figure, bottom left of sheet).



## <u>Settings</u>



### **Calculation hint**

Total sheet is designed to be able to calculate simple Addition/ Subtraction/Multiplication/Division. Like below examples, input 2 number.

Addition/Subtraction

12+35=47 example. (47-35=12, 47-12=35 are input result field location difference.) **Multiplication/Division** 

420÷12=35 example. (35×12=420, 420÷35=12 are input result field location difference.) % sheet is designed to do simple percent calculation of normal calculator.

**Percent-Plus** 

120+25%150 example. (120×25%30, 30÷25%120 are input result field location difference.)

Like below examples, input 2 number.

**Percent-Minus** 

120-25%90 example. (120 $\times$  -25% -30, -30 $\div$  -25%120 are input result field location difference.)

Price1	Price1	Cost Price	Cost Price
<del>12.00</del>	<b>∃</b> 35.00	120.00	120.00
Amount1	Amount1	Selling Price	Selling Price
<b>00,000,000.00</b>	△ 12.00	<b>150.00</b>	90.00
Price2	Price2	Gross Profit	Gross Profit
<b>≙</b> 35.00	00,000,000.00	△ 30.00	-30.00
Amount2	Amount2	Margin (/Sell. %)	Margin (/Sell. %)
00,000,000.00	00,000,000.00		-33.33
Total	Total	MarkUp (/Cost. %)	MarkUp (/Cost. %)
<b>△</b> 47.00	420.00	25.00	-25.00

# **Modification history**